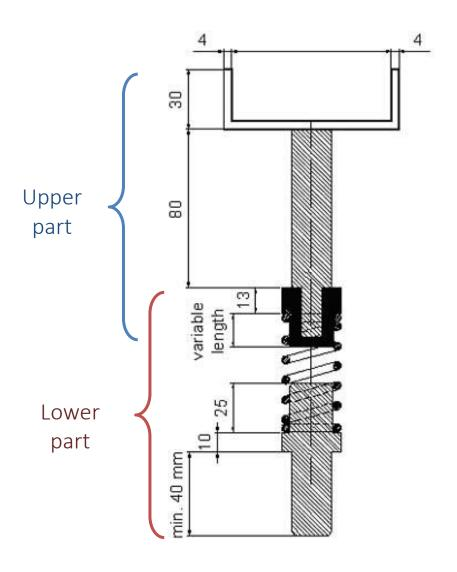


## **APPENDIX 7**

**SH2 Support Stand** Parts Drawings

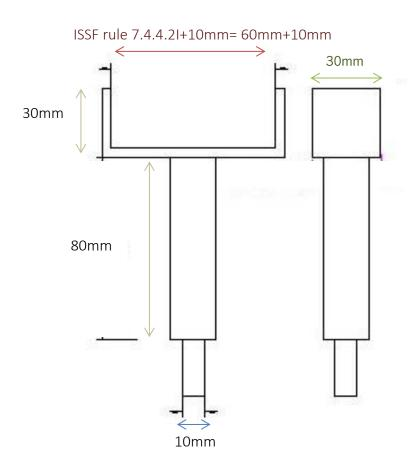
**Updated July 2015** 

#### **Overview** 1





# 2 Upper part support (U form Shaft)



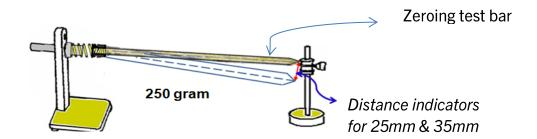
Max. weight: 200 grams



## 3 Support stand measuring procedure

#### 3.1 Zero point

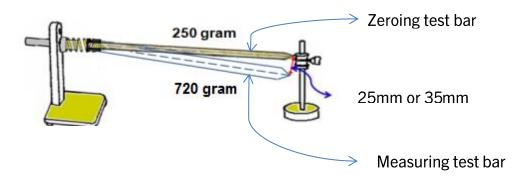
250 gram measuring bar is used to determine the zero point.



### 3.2 Spring flexibility

720 gram measuring bar is used to indicate spring flexibility:

- Weak (a) spring: minimum 35mm flexibility
- Strong (b) spring: minimum 25mm flexibility



[Diagrams on this page are as updated July 2015]